

ELECTROTHERMAL ACTUATORS 100N / 140N TO BE USED WITH VFX VALVES

SE1

APPLICATION

Electrothermal actuator SE1 is used to control zone and fancoil valves in HVAC systems. SE1 is suitable to drive VFX valve bodies series.

When actuators are not powered the valves are normally closed on direct way.

When actuators are powere, opens the direct way and close the third way. Two action types are available: On-Off and modulating 0...10 Vdc.

The sensing element inside the capsule spreads out causing the movement of the shaft. So the stem valve connected to the shaft moves and opens the valve.

When actuator is powered off, the shaft goes up and the valve moves to the closed position by a spring return. The assembly actuator/valve body is done easily with a metal ring nut. The actuator is fitted with a position valve indication. SE1 is suitable for control valves VFX.

TYPE	FORCE N	STROKE mm	POWER SUPPLY Vac 50/60 HZ	ACTION	CONSUMPTION VA
SE1T24	100	2.5	24 ±10%	On/Off	3.0
SE1T230	100	2.5	230 ±10%	On/Off	3.0
SE1T24S	100	2.5	24 ±10%	On/Off	3.0
SE1T230S	100	2.5	230 ±10%	On/Off	3.0
SE1TP24	140	2.5	24 ±10%	On/Off	3.0
SE1TP230	140	2.5	230 ±10%	On/Off	3.0
SE1TP24S	140	2.5	24 ±10%	On/Off	3.0
SE1TP230S	140	2.5	230 ±10%	On/Off	3.0
SE1M24	100	2.5	24 ±10%	modulating 010 Vdc	3.5
SE1MP24	140	2.5	24 ±10%	modulating 010 Vdc	3.5

S with 1 auxiliary microswitch, only for models SEIT and SEITP (On-Off)

TECHNICAL DATA

Power supply: SE1M24, SE1MP24 SE1T24, SE1TP24	24 Vac ± 10% 50/60 Hz 24 Vac ± 10% 50/60 Hz		
SEIT230, SEITP230	230 Vac ± 10% 50/60 Hz		
Peak current:			
SEIM24, SEIMP24	< 0.25 A < 0.25 A		
SEIT24, SEITP24			
SE1T230, SE1TP230 Aux. switch rating:	< 0.70 A 250 Vac 3 A		
Sensing element:	special wax		
Timing:	special wax		
SE1T230, SE1TP230	3.5 min (2.5 mm at 20 °C)		
SEIT24, SEITP24	4.5 min (2.5 mm at 20 °C)		
Working temp.:	050 °C		
Working humidity:	1090 % r.h. (without condensing)		
Storage temp.:	-2070°C		
- ·	< 95% r.h.		
Cable:	PVC, section 2 x 0,50 mm ² , length 2 m		
Connection:	metal ring M30 x 1.5		
Housing:	matt polycarbonate		
Protection class:	IP40, IP44 if mounted vertically		
	class II (SE1T230, SE1TP230),		
	class III (SE1T24, SE1TP24, SE1M24, SE1MP24)		
Self extinguishing:	V0 - V1 according to UL94		
Dimensions:	SEIT Ø 40 x 61 mm		
141-1-1-1	SE1M Ø 40 x 78 mm		
Weight:	200 g		

INSTALLATIONS

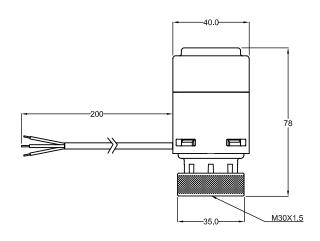
Mount the thermal actuator on the valve body and tighten the metal ring nut on the thread of bonnet valve body (fig.1). This operation must be done when the actuator is cold (not powered on). Perform the electrical connections as per electrical wiring diagrams. Pay attention that the power supply value corresponds to the value of actuator indicated on label stuck on the unit.



WIRING DIAGRAM AND DIMENSIONS (mm)

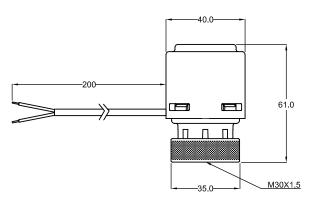
SE1M24, SE1MP24

СОМ	Blue
IN. (Y) 010 V	Black
24 Vac	Brown



SEIT24, SEITP24 / SEIT230, SEITP230

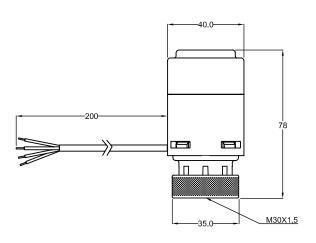
СОМ		Blue
24/230 Vac SE1T24, SE1T SE1T230, SET	P24/	Brown



SEIT24S, SEITP24S / SEIT230S, SEITP230S

Blue
Brown
Grey
Black

Closed valve A-AB way, contact open Open valve A-AB way, contact closed



2